Math

Last Modified: 09/06/2011

1. When did you choose which career path to pursue?

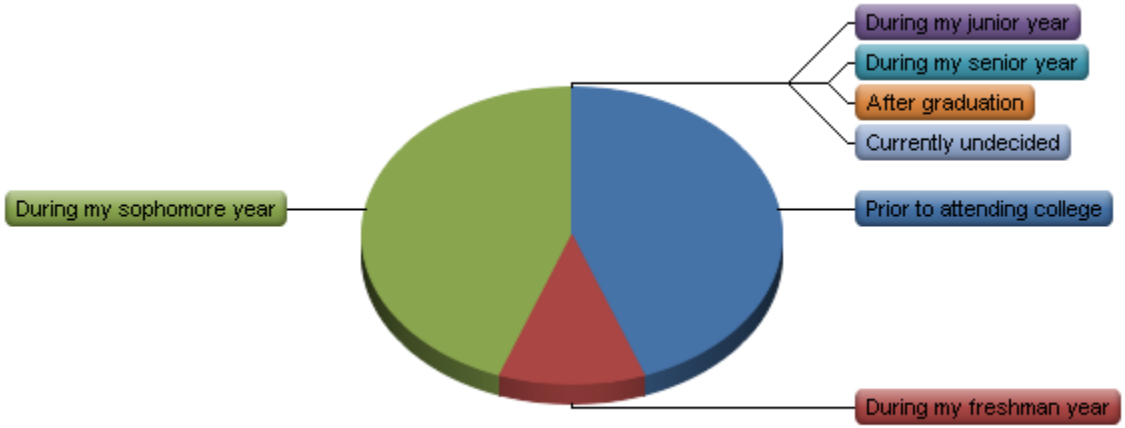

Answer	Response	%
Prior to attending college	4	44%
During my freshman year	1	11%
During my sophomore year	4	44%
During my junior year	0	0%
During my senior year	0	0%
After graduation	0	0%
Currently undecided	0	0%
Total	9	100%

2. What is your current status?

Employment/Volunteer	Full-time Employment	8	Part-time employment	1	Military Service	0	Volunteer position (eg Peace Corps, AmeriCorps)	0	Not employed/seeking employment	0	Not employed/not seeking employment	0
Continuing Education	Graduate/Professional school full-time	3	Graduate/Professional school part-time	0	Waiting to hear	0	Plan to enroll later	1		0		0

Statistic	Employment/Volunteer	Continuing Education
Total Responses	9	4

3. Employment/Volunteer Information

Employer/Organization Name	City	State	Position/Program
Austin Public Schools	Austin	MN	8th grade math teacher
Bank of the West	Fargo	ND	Online Banking
Braham High School	Braham	MN	9-12 Math Teacher
Campus Crusade for Christ	Fargo	ND	Intern
CNH America	Fargo	ND	Product Evaluation Intern
Moorhead High School	Moorhead	MN	Math Teacher
Moorhead School District	Moorhead	MN	High School Math Teacher
Renew	Sheridan	WY	Direct Care Professional
United Parcel Service	Bloomington	MN	Supervisor

Statistic	Value
Total Responses	9

4. What is the type of organization?

Answer		Response	%
Education		4	44%
Government		0	0%
Non-Profit (including healthcare)		1	11%
Private Sector Business		4	44%
Self Employed		0	0%
Other:		0	0%
Total		9	100%

5. Were you employed in your current position/company during college?

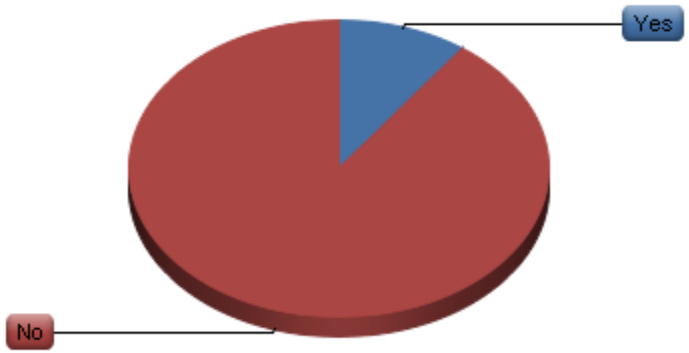

Answer	Response	%
Yes	1	10%
No	9	90%
Total	10	100%

6. Which BEST describes how you regard your current job?

Answer		Response	%
Definite potential for long term		1	10%
Possible potential for long term		6	60%
Working before going back to school		0	0%
Temp job to earn money (i.e. for travel)		2	20%
Job until a better one is found		0	0%
Other:		1	10%
Total		10	100%

7. What is the highest degree you plan to earn during your lifetime?

Answer		Response	%
BA/BS		1	9%
MA		7	64%
PhD		2	18%
JD		0	0%
MD		0	0%
DDS		0	0%
Undecided		0	0%
Other		1	9%
Total		11	100%

Other
Master Music

8. Which BEST describes your current position?

Answer		Response	%
Degree in my field is required for my job		5	56%
Degree is required, but not related to major		4	44%
Degree is not required, but helped get the job		0	0%
Degree made no difference in getting job		0	0%
Total		9	100%

9. What is your pre-tax annual salary? (this information is kept strictly confidential)

Answer		Response	%
Monthly stipend (i.e. Americorps)		1	17%
Less than $10,000		1	17%
$10,000 - 12,500		0	0%
$12,501 - 15,000		0	0%
$15,001 - 17,500		0	0%
$17,501 - 20,000		0	0%
$20,001 - 22,500		0	0%
$22,501 - 25,000		0	0%
$25,001 - 27,500		0	0%
$27,501 - 30,000		0	0%
$30,001 - 32,500		0	0%
$32,501 - 35,000		2	33%
$35,001 - 37,500		2	33%
$37,501 - 40,000		0	0%
$40,000 - 42,500		0	0%
$42,501 - 45,000		0	0%
$45,501 - 47,500		0	0%
$47,500 $50,000		0	0%
$50,001 - $52,500		0	0%
$52,501 - $55,000		0	0%
$55,001 - 57,500		0	0%
$57,501 - 60,000		0	0%

$60,000+		0	0%
Total		6	100%

10. Continuing Education Information

Degree/Certification Sought	Start Date	Field of Study	University/Institution Name	City	State
Masters of Music	09/10	Violin Performance	Ohio State University	Columbus	OH
PhD	Fall 2010	Mathematics	UNL	Lincoln	NE

Statistic	Value
Total Responses	2

11. What three factors were most important in obtaining your acceptance into grad school?

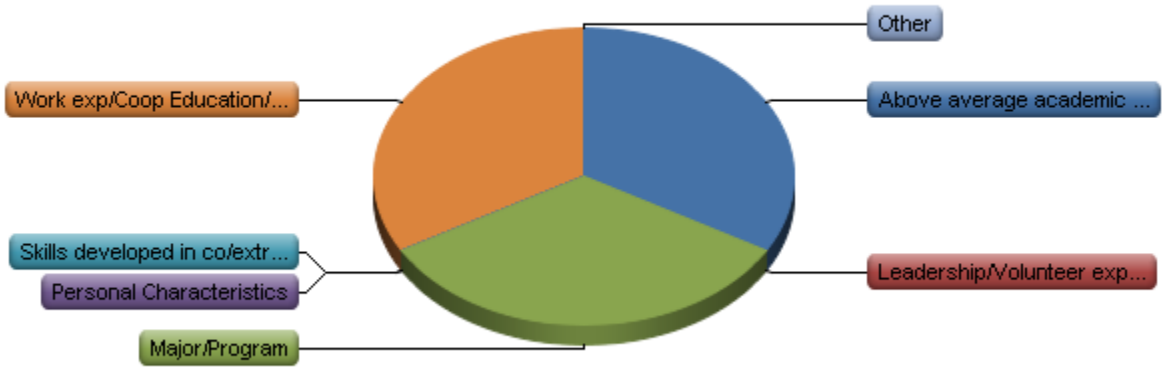

Answer	Response	%
Above average academic performance	1	100%
Leadership/Volunteer experience	0	0%
Major/Program	1	100%
Personal Characteristics	0	0%
Skills developed in co/extra curricular activity	0	0%
Work exp/Coop Education/Internships	1	100%
Other	0	0%

Statistic	Value
Total Responses	1